



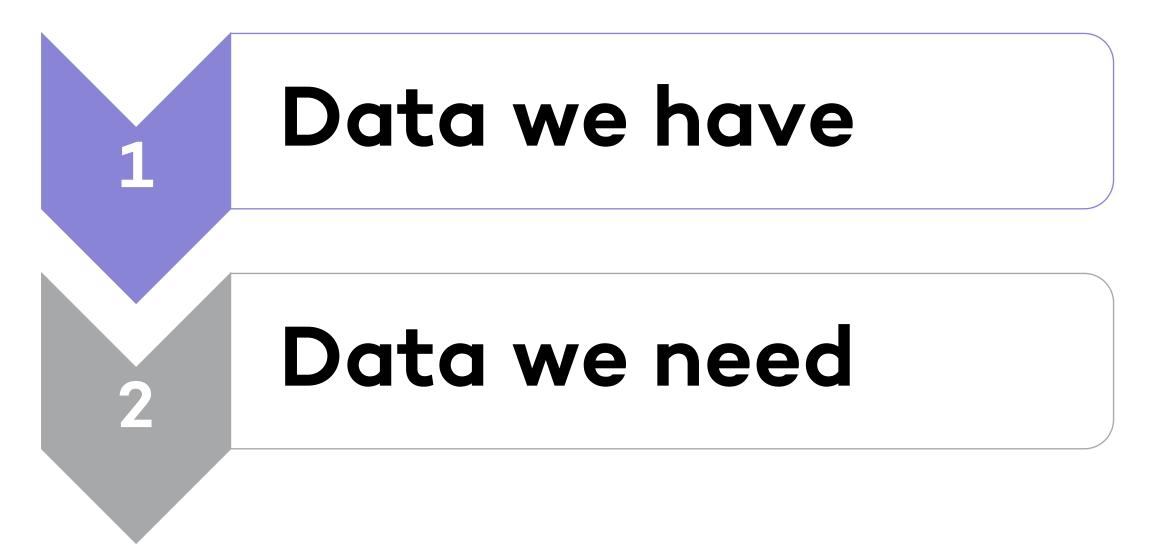
HEADWATERS ECONOMICS

Independent Nonpartisan Research









https://headwaterseconomics.org

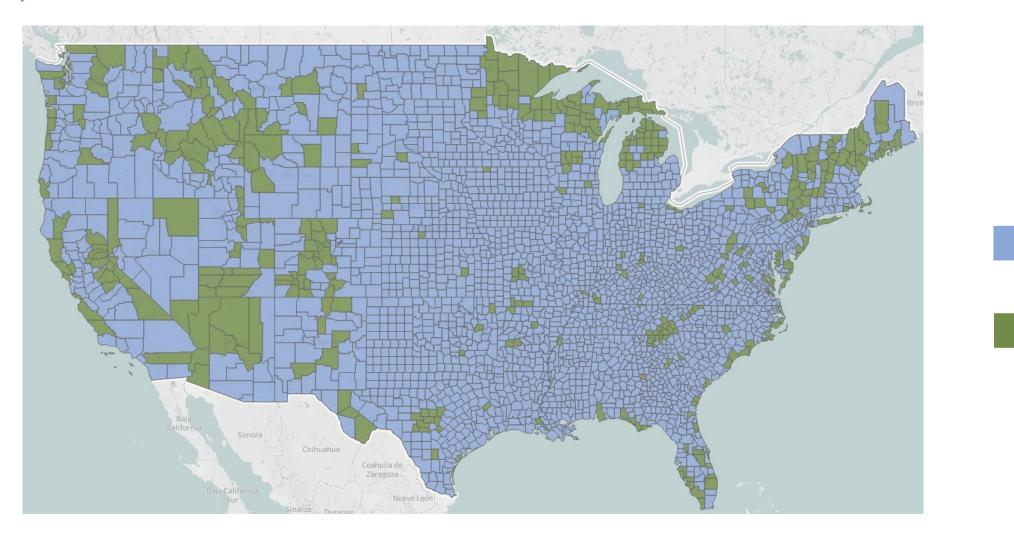
Data we have

ASTR AN

the.

Recreation dependence in the U.S.

1



Non-Recreation

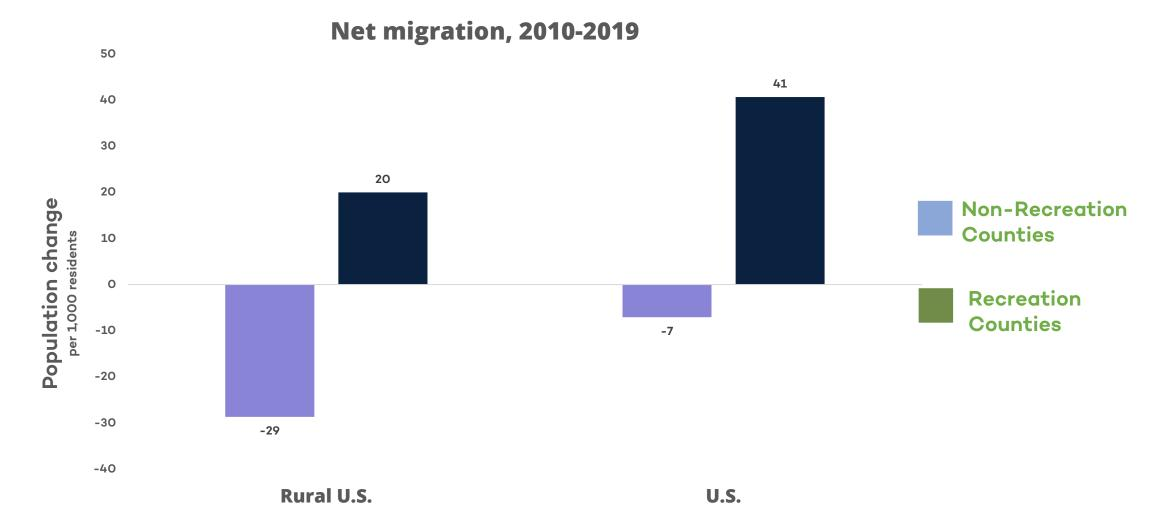
Counties

Recreation

Counties

Data source: U.S. Department of Agriculture, Economic Research Service. County Typology Codes.

Recreation economies bring more people

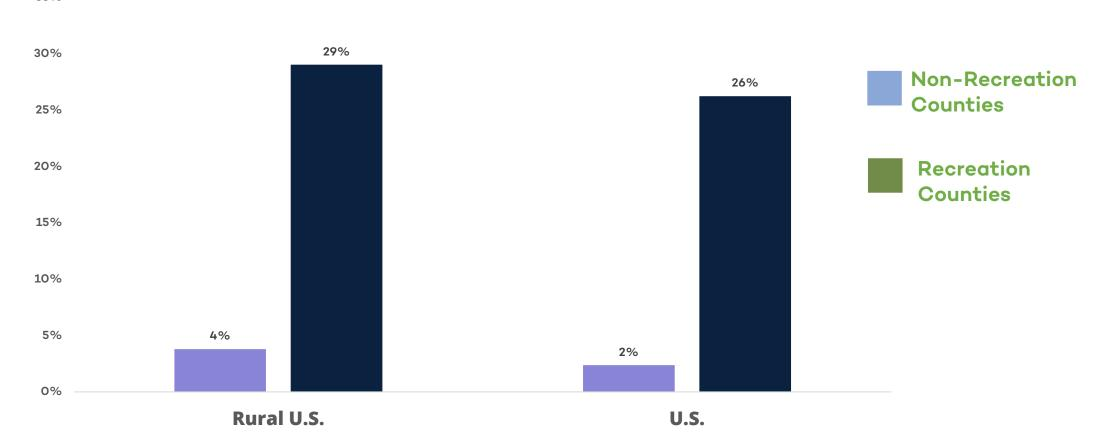


Data Sources: U.S. Department of Commerce. 2021. Census Bureau, Population Division, Washington, D.C., reported by Headwaters Economics' Economic Profile System, headwaterseconomics.org/eps.

Recreation economies bring wealth

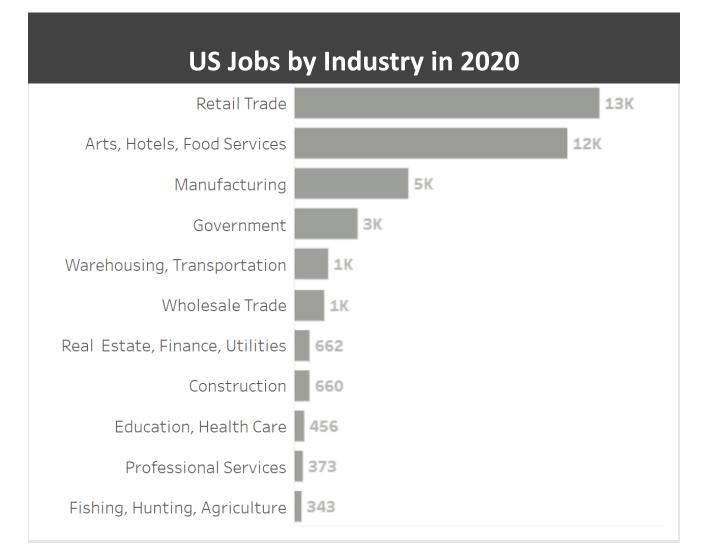
35%

Percent of counties where people moving in earn more than current residents



Data Source: U.S. Internal Revenue Service. 2020. SOI Tax Stats – Individual Income Tax Statistics – ZIP Code Data.

Outdoor recreation is more than tourism



Data source: Bureau of Economic Analysis, Outdoor Recreation Satellite Account. Downloaded from https://headwaterseconomics.org.

Benefits to communities can be measured

This independent economic analysis finds that the Great American Rail-Trail® could generate annually:



Benefits to communities can be measured



Methow Valley, WA

Return to community: \$6 income per \$1 invested



Whitefish, MT

Return to community: \$2.50 income per \$1 invested

Source: https://headwaterseconomics.org/outdoor-recreation/

Recreation dependence
Changes in population
Changes in wealth
Benefits to many sectors
Benefits to communities
And many more...

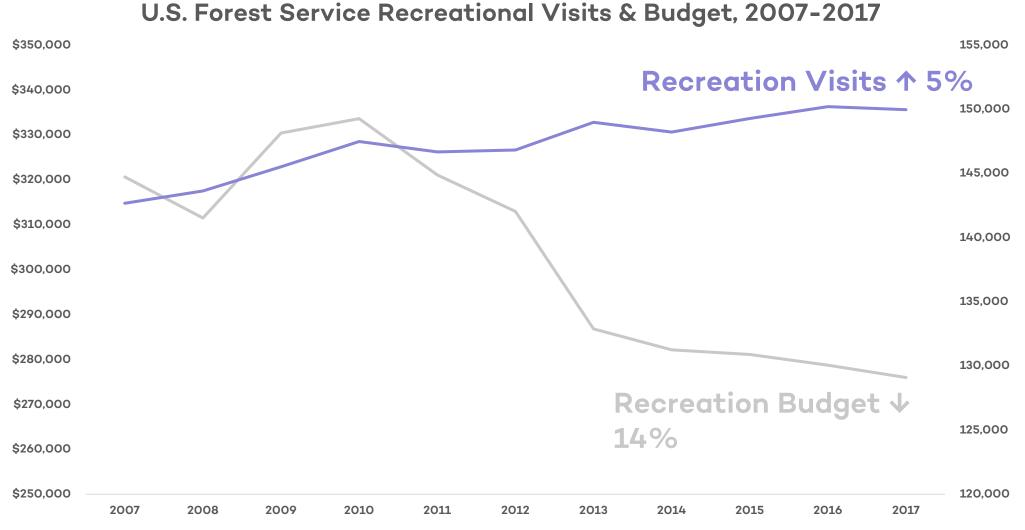


ALE AF

the.



Why do we need to know how much outdoor recreation is happening?



https://headwaterseconomics.org

Recreation counting, 2.0



- Using novel data to forecast:
- 1. Over time
- 2. Over space

Many different sources









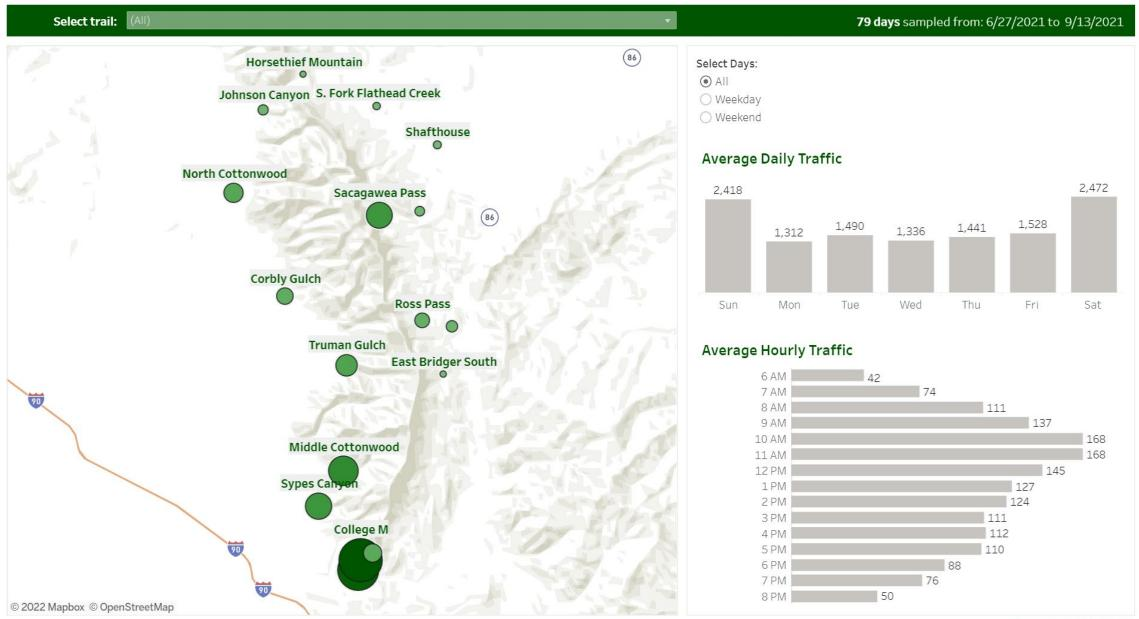
Search engine trends





Cell phone data

Measuring Trail Use in Montana's Bridger Mountains



Data source: Infrared counters installed from June to Sept 2021. Due to out-and-back use, unique individuals are about half of total traffic.



Subscribe to updates!

headwaterseconomics.org/contact



Rural Capacity Map Supports Climate Resilience

Headwaters Economics' new Rural Capacity Map identifies communities where investments in staffing and experise are needs. To support instatucture and climate realizations provide that investments in the first of its kind anounces needed to compete for federal functions on heigh them prepare for climate threads such as flooding and wildire. <u>More</u>.



Aobile Homes Face Higher Flood Risk

Mobile and manufactured homes are the most common unsubsciced, affordable housing in the United States there also have disproportionate/pair and face unique regulatory barries with an and the regulatory barries with the oblight of the state of the patients and the state of the patients and patients and patients and patients and patients and patients are patients and patients and patients and patients and patients are patients and patients and patients and patients are patients and pati





The Outdoor Recreation Economy by State

Using new data from the Bureau of Economic Analysis. Headwaters Economics updated its analysis of the autoor recreation economy, interactive mass, charts, and graphs make it easy to see the impacts of the autoor occommy in every state. While this sector decined by 15% from 2019 to 2020, it is still one of the most significant in the U.S. economy More...

Areas

Smaller, rural, and lower-income communities are at a disadvantage when it comes to accessing federal funding for climate adaptation. Our latest research explores how FEMA's accluations undervalue mitigation projects in these areas, and suggests steps hall might accress the inequity. More-



Economic Profile System Now Includes Indigenous Areas

Headwaters' Economic Profile System (EPS) now includes search options for Indigenous Areas such as reservations and other tribal lands.

This latest update to our popular socioacnomic data boi allows users to guickly search and view data about the population, income, employment, and demographics for indigenous Areas. Users can also customare reports with more detailed data and compare data across indigenous Areas, cities, countes, or states.



he unequal impacts of wildfire

ne 2021 wildfire season has impacted millions of Americans, but arginalized and vulnerable communities have faced some of the deepest millenges. Headwaters Economics has released a new report and data tool hat sheds light on the unequal impacts of wildfire across the country.

Housing price increases affect every state



It's not just tech-hubs and resort communities that are feeling the pressure of skyrocketing housing costs. Headwaters Economics' new analysis shows these unprecedented trends are impacting every state. We explore



Thank you!

HEADWATERS ECONOMICS

Megan Lawson, Ph.D megan@headwaterseconomics.org 406-570-7475

https://headwaterseconomics.org